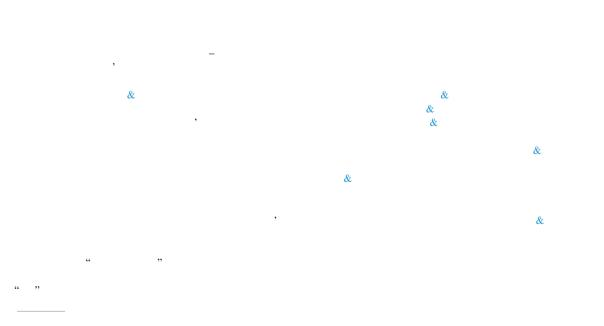


1. Introduction



ail add ss





















2. Method

sign and sti li

, , & & &

Pa tici ants

P oc d



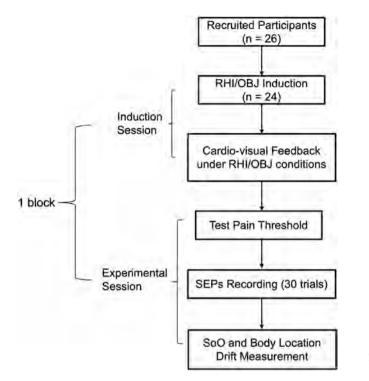


Fig. 1.



, Cadio is alf dacs t

Fig. 3.

,

i ntal s ssion

Pain th shold t st

& " " " "

S P co ding

,

Ω

SC ass ss nt

, _____, ,

ata analysis

&

4

_

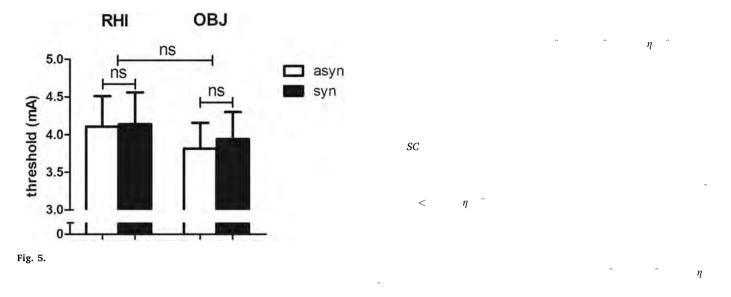


Table 2

 η	η	η
	<0.001	
		0.026

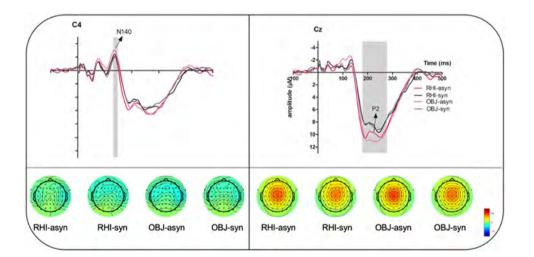
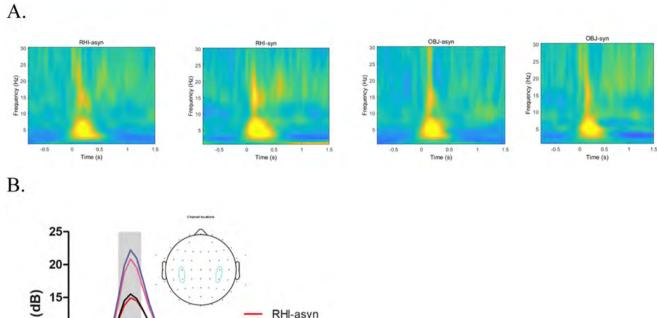
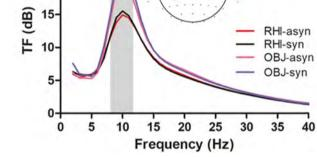


Fig. 6.

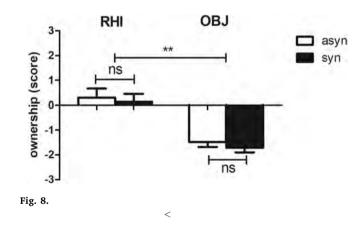
Table 3

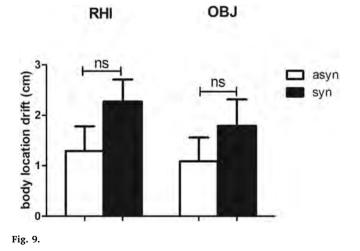












4. Discussion

h inhi iting ff ct of is ali d int oc tion on ain oc ssing

6

_

_

& " "

,

&

, &

h od lating ff ct of SC

&

&

lications

""

,

& & & &

i itations

,

Disclosures

References

, Psycho hysiology

Psychological Sci nc at h osci nc s o nal of

Psycho hysiology Pain _ " at

o nal of osci nc ltis nso y P c tion

o ag o nal of Pain

Pain nds in osci nc s

Co t o nal of osci nc thods

Clinical o hysiology Pain

Psycho hysiology Pain

Psycho hysiology i ntal ain sa ch onti s in osci nc

Cognition

osci nc _

cta Psychologica nds in Cogniti¹ Sci nc s

o nal of osci nc iological Psychology

Conscio sn ss and Cognition

otion Pain , o nal of osci nc

o an o nal of Pain

osci nc

thods

o nal of o an o nal of Pain

l ct o nc halog a hy and Clinical o hysiology osci nc

Pain _

o hysiologi Clini Clinical o hysiology Sci nc Pain

o nal of osci nc _ onal of Pains a ch _

nnals of th cad y 0 of Sci nc s and oo of hysiology

> Sci nti c o ts o an o nal of Pain

onti s in an osci nc

_	o nal of osci nc		
an osci nc	onti s in		
_	nt national o nal of Psycho hysiology		
_	 P oS n		
ain –			
-@cv@0P	nt national gnd y0\$Đ•e€0€À`pp@`•À`P@p€pÀ€%M†Xð;DL@@À½		